MASTER PLANNED CLASS A LOGISTICS PARK IN THE I-65 CORRIDOR



BUILDING 6

5661 E 500 S WHITESTOWN, IN 302,545 SF



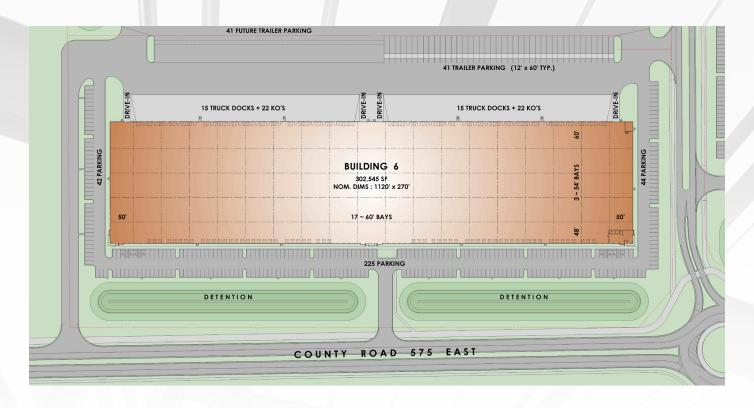
DEVELOPED BY



LEASED BY



65COMMERCE PARK | BUILDING 6



65COMMERCE PARK | PARK SITE PLAN



65COMMERCE PARK | BUILDING 6

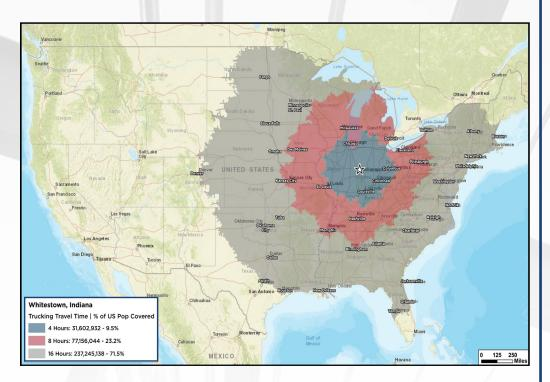


BUILDING SPECS

BUILDING 6 FEATURES

TOTAL SQUARE FEET	302,545 (270' X 1120')	STRUCTURAL STEEL	Gray tube columns and joists
OFFICE AREA	1,531	AUTO PARKING	±311
SITE ACREAGE	18.76	TRAILER STORAGE	±41
BAY SPACING	60' x 54' typ.; 48' office bay; 50' end bays; 60' dock bay	SLAB CONSTRUCTION	7" unreinforced, 4,000 psi concrete on aggregate base
CEILING HEIGHT	32'	ROOFING	Mechanically attached .45 mil TPO with R-20 insulation
DOCK DOORS	30 (9' x 10' manual overhead) expandable	HEATING	Indirect gas-fired, air/energy rotation (rack) units
DRIVE-IN DOORS	4 (14' x 14' w/electric operators)	ZONING	I-1 Light Industrial
INTERIOR LIGHTING	Linear LED high bay	SPRINKLER SYSTEM	ESFR
EXTERIOR WALLS	Load-bearing precast concrete panels	TAX ABATEMENT	10-year real property abatement

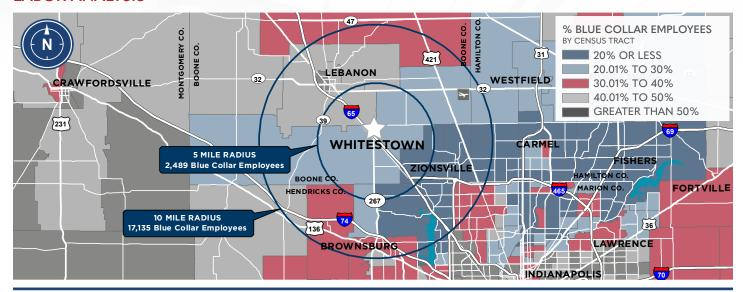
TRUCK TRAVEL TIME



WHITESTOWN INDUSTRIAL OCCUPIERS

Amazon Amerisource Bergen **Brooks** Coca-Cola Cummins Daimler DHL Frito Lay Get Fresh **GNC** Home Depot **Innovative Logistics** Kuehne + Nagel LaCrosse Life Science Logistics Lowe's Medco NTN Pitney Bowes Safavieh Walmart Weaver Popcorn **XPO** Logistics

LABOR ANALYSIS



John Cumming
Strategic Capital Partners, LLC
+1 317 819 1889
jcumming@strategiccapitalpartners.com

Patrick B. Lindley, SIOR
Cushman & Wakefield
+1 317 639 0457
patrick.lindley@cushwake.com





The information provided herein is not the product or responsibility of Cushman & Wakefield. No warranty or representation, express or implied, is made as to the accuracy or effectiveness of the information provided, and same is submitted subject to errors, omissions, change of conditions and withdrawal without notice. This listing shall not be deemed an offer to lease, sublease or sell such property; and, in the event of any transaction for such property, no commission shall be earned by or payable to any cooperating broker except if otherwise provided pursuant to the express terms, rates and conditions of C&W's agreement with its principal, if, as and when such commission (if any) is actually received from such principal. (A copy of the rates and conditions referred to above with respect to this property is available upon request.)

WHITESTOWN, INDIANA AMENITIES - WHITESTOWN RETAIL DISTRICT



WHITESTOWN, INDIANA

- Conveniently located on the I-65 corridor
- 20-minute drive from downtown Indianapolis
- Less than 30 miles/minutes from Indianapolis International Airport, home of second largest FedEx hub in the world



